For Residential Applications

Job Name	Contractor
	Approval
Job Location	
Engineer	Contractor's P.O. No.
Approval	Representative

LEAD FREE*

Series LF150A

Water Hammer Arrestors

Sizes: 1/2" and 3/4" (15 and 20mm)

For residential/domestic water system applications, only.

What is Water Hammer?

The noise from banging pipes is caused by shocks of high speed water flowing in the pipe when a fixture is suddenly closed. Sudden stoppage causes a "bounceback" of the water and is called water hammer. It might be compared to driving your car at slow speed into a wall where the effect is negligible. However, if you drove the car at a much higher speed, the impact would be greater, and consequently, so would the bounceback or shock.

Dishwashers, clothes washers, quick-closing faucets all contribute to creating water hammer which is not only annoying but damaging to pipes and appliances. The simple, economical solution is Watts Series LF150A designed with a pre-charged air chamber and a rugged sealed-in diaphragm which flexes to absorb the shock. It can be installed vertically, horizontally or at any angle.

Features

- Pre-charged air chamber
- Sealed in diaphragm
- Complete stainless steel chamber construction
- Rechargeable

Pressure — Temperature

For residential/domestic water systems only. Not for commercial applications.

Maximum working pressure: 150psi (10.3 bar)

Maximum temperature: 180°F (82°C) Maximum velocity: 10 ft/sec. (305 cm/sec.) Maximum shock pressure: 200psi (13.8) 10 cu. inch (164 cu. cm) total volume.

Weight: 12 oz. (9.6 gm)

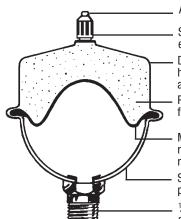


*The wetted surface of this product contacted by consumable water contains less than 0.25% of lead by weight.



MODEL NO.	ORDERING CODE	SIZE								
WATER HAMMER ARRESTOR (only)										
LF150A	0121227	1/2"								
FITTING only for $^{1}\!/_{2}^{\mathrm{u}}$ SHOCK ARRESTOR for WASHING MACHINES with $^{3}\!/_{4}^{\mathrm{u}}$ hose thread connection										
LF150HA	0121229	3/4" HT								
WATER HAMMER ARRESTOR and FITTING with 3/4" hose thread connection for washing machines										
LF150A-HA	0121231	3/4" HT								





Air tight sealing cap

Standard tire valve under cap, for easy charging

Durable coated stainless steel top has large capacity for greater shock absorption

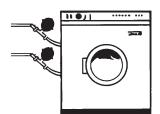
Pre-charged air chamber separated from water system

Moulded diaphragm with thick rubber bead for long-lasting resistance to water

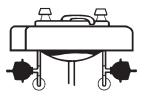
Special thermo-plastic coating to prevent rust

½" (15mm) NPT solid hex brass adapter for easy installation

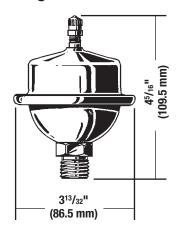
Clothes Washers



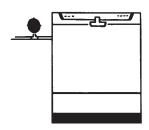
Quick-Closing Faucets



Dimensions - Weights







Fast-Fill Toilets



NOMINA Siz			TH PIPE TO			FLOW PRESSURE - PSIG AND NUMBER OF 150A VALVES TO INSTALL													WEIGHT		
				psi	bar	psi	bar	psi	bar	psi	bar	psi	bar	psi	bar	psi	bar	psi	bar		
in.	mm	ft.	mtr.	30	2.11	40	2.81	50	3.52	60	4.22	70	4.92	80	5.62	90	6.33	100	7.03	OZ.	gram
		50	15.24	LF1	50A	→		→		→		→ →		2-LF150A		→		12	9.6		
1/2"	15	75	22.86	LF1	50A	→	→		→		→		2-LF150A →		→		_		12	9.6	
NPT		100	30.48	LF1	50A	→		2-LF150A		→		→ →						12	9.6		
		25	7.62	LF15	0A-HA	→		→		→		→		→		2-LF150A-HA		→		12	9.6
3/4"	20	50	15.24	LF15	0A-HA	→	→		2-LF150A-HA		→		→		→				_	12	9.6
HOSE		75	22.86	LF15	0A-HA	→		→		→		_		_		_		_		12	9.6

Chart based on 10 foot/sec. (3.05 meter/sec) velocity and 150psi (10.55 bar) shock pressure. Note: Metric equivalents shown are for comparison reference only.



